INVESTIGATE RESEARCH & ANALYSIS

MARKET WAREH


BY DINA EL BEHIRY



REAL ESTATE MARKET UPDATES

REAL ESTATE MARKET UPDATES

HAYAH KAREEMA INITIATIVE

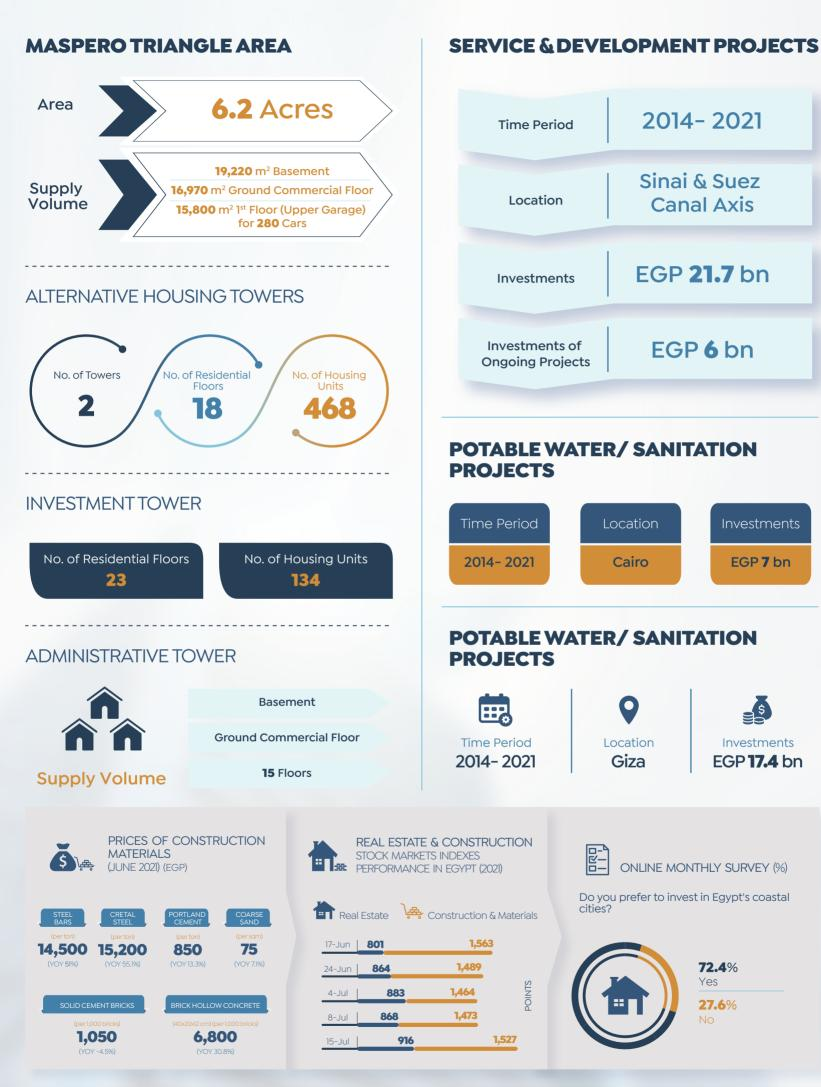


EXECUTED & UNDERWAY PROJECTS

CITIZEN FOLLOW-UP REPORT



Source: Ministry of Planning & Economic Development (MPED)



Source: Ministry of Housing, Utilities & Urban Communities, New Urban Communities Authority for Urban Development, Central Agency for Reconstruction, Egyptian Exchange (EGX) & Invest-Gate R&A

NEW CITIES UPDATE

NEW CITIES UPDATE

NEW ADMINISTRATIVE CAPITAL (NAC)

R3 DISTRICT



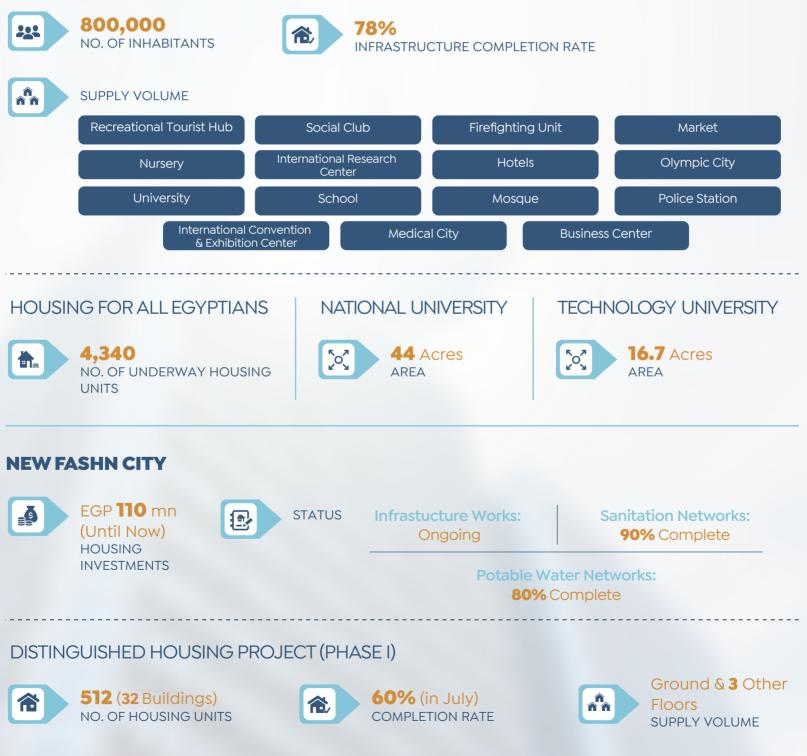
Source: Cabinet & Ministry of Housing, Utilities & Urban Communities.



Source: Ministry of Housing, Utilities & Urban Communities & New Urban Communities Authority (NUCA)



NEW PORT SAID CITY



Source: Ministry of Housing, Utilities & Urban Communities & NUCA

HOUSING FOR ALL EGYPTIANS



New 6th of October City LOCATION



936 NO. OF HOUSING UNITS



COMPLETION RATE

HOUSING FOR ALL EGYPTIANS

| HOUSING FOR ALL EGYPTIA | NS | | | |
|--|----------------------|---|------------------|--|
| 10th of Ramadan City LOCATION | | 80 (569 Buildings) DF HOUSING UNITS | | Asphalt Works: Ongoing STATUS |
| DAR MISR (PHASE II) | | | | |
| 10th of Ramadan City LOCATION | Nation 1 | -150 m ² S AREA | | Asphalt Works: Ongoing STATUS |
| DAR MISR | | | | |
| Obour City LOCATION | 1,17 NO. (| 6 DF HOUSING UNITS | | August 22- October 28 DELIVERY DATE |
| SAKAN MISR (PHASE II) | | | | |
| October Gardens LOCATION | 1,5 NO. 0 | 2 DF HOUSING UNITS | | July 25- September 20 DELIVERY DATE |
| PLOTS ALLOCATION | | PLOTS ALLOC | ATION | |
| New Mansoura City LOCATION | | New LOCA | Damietta TION | City |
| 5 NO. OF OFFERED LAND PLOT | ſS | | vestment | es Offering Land Plots Purposes |
| Area (m²) | Target Activity | | | |

| Area (m²) | Target Activity | |
|-----------|-----------------|---------|
| 72,816 | Health Club | Area (r |
| 6,493 | Medical | 4,50 |
| 1,575 | Commercial | 2,510 |
| 1,180 | Banking | |
| 6,208 | Car Services | 3,332 |
| | | |

Area (m²)Target Activity4,507Warehouse2,510Car Services3,332Medical Center

Source: Ministry of Housing, Utilities & Urban Communities, NUCA, New 6th of October City Development Authority & New Damietta Development Authority

PRIVATEPRIVATEPRIVATEPRIVATE

Private Real Estate Projects Update

NEW RESIDENTIAL PROJECTS

NAIA BAY

Developer: Jumeirah Egypt for Real Estate Investments

| 9 | | |
|---|--------------------------|---------------------------------------|
| LOCATION | AREA | INVESTMENTS |
| Ras El Hekma Bay, North Coast | 112 Acres | EGP 7 bn |
| SUPPLY VOLUME | | |
| No. of Units: 732 | Units | s Area: 65- 520 m ² |
| Pelagio Neighborhood for Twin Houses & Priv | vate Imperial Waterfront | Boutique Hotel |
| Plaka Region for Commercial Outlets & Chale | ets Bungalow & Cabins | Private Beach |
| | | |
| Swimming Pools Private Beach Club | Artificial Lakes | Fira Area for Villas |

SILVERSANDS

Developer: Ora Developers



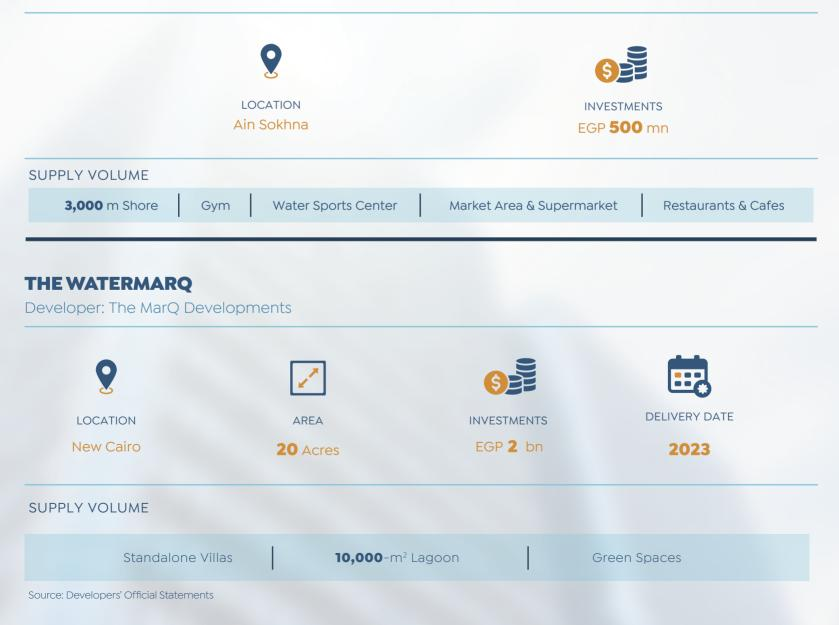
CALI COAST

Developer: MAVEN Developments

| 9 | | |
|-----------------------------|---|---------------------------------|
| LOCATION North Coast | AREA 230 Acres (BUA: 13%) | INVESTMENTS EGP 15 bn |
| SUPPLY VOLUME | | |
| No. of Units: 2,500+ | Chalets & Villas Hotel Units | 600 m Beachfront |
| Commercial Area | Recreational Area Artificial Lazy River | Swimming Lakes |
| 500 m Boardwalk | 150,000 m ² Open Waterbodies Privat | e Pools for Women |

BLUE BLUE SOKHNA RESORT (PHASE IV: NAVY)

Developer: MG Developments



VINCI (COMO LAKES & IMPERIA GARDENS)

Developer: Misr Italia Properties



MONTENAPOLENE

Developer: Reportage Properties & Al Ahly Sabbour Developments



SUPPLY VOLUME 4 Phases Fully-Finished Residential Units Villas Duplexes Apartments

K MALAGA

Developer: El Khalifa Group


| 8 | ×* | | |
|-----------------|-----------------|--------------------------------|-----------------------------------|
| LOCATION | AREA | DELIVERY DATE | PAYMENT PLANS |
| October Gardens | 10 Acres | In 3 Yrs of Contracting | Several Plans from 6-8 Yrs |

SUPPLY VOLUME

| Units Area: Start 130 m ² Price/ M ² : Start EGP 6, | partments |
|---|-------------------|
| | 00 |
| Green spaces Industrial Lakes Sports Walkway | |
| | Kids' Area |
| Natural Ventilation System Mosque Underground Garages Security & | Guarding Services |
| Commercial Mall | |

KEEVA (PHASE II)

Developer: Al Ahly Sabbour Development & NUCA



| No. of Units: 200 | Total No. of Units: 1,138 (4 Phases) |
|---|---|
| Villas Area: 260- 360 m² | Townhouses Area: 225- 265 m ² |
| Apartments Area: 120- 190 m ² | Commercial Area |
| Entertainment Area | Green Spaces |

NEW COMMERCIAL PROJECTS

EINS (PHASE II)

Developer: EG Towers



| Luxury Suites | Space: Start 40 m ² |
|--|--|
| Price/ m ² (Before Discount): Start EGP 31,500 | 10 Floors |
| Ground & 1 st Floors: Commercial Units | 2 nd Floor: Business Center |
| 3 rd - 10 th Floors: Serviced Units | Business Park |
| Health Club | |

LINX

Developer: Capriole Developments



SUPPLY VOLUME

| Commercial, Administrative & Medical Complex | 12 Floors with 2 Basements |
|---|--|
| Basement & 1 st Floor for 51 Commercial Units | 2 nd - 9 th Floors for 280 Administrative & Medical Units |
| Buildings Area: 22,500 m | Garages Area: 15,200 m |
| Administrative Units Area: 48-2,300 m | Commercial Units & Clinics Area: 27-54 m |

Source: Developers' Official Statements

August

SENSE MALL (1)

Developer: Sense Group

| LOCATION Downtown, NAC | AREA 1,700 m ² | INVESTMENTS EGP 150 mn | SELLING VALUE EGP 210 mn | PAYMENT PLAN 10% Down Paymen Payment Plans of Up To 10 Yrs |
|---------------------------|-------------------------------------|----------------------------------|------------------------------------|---|
| PLY VOLUME | | | | |
| Commerc | ial Administrative Mall | | No. of Units: 75 & 3 | 3 Basements |
| Gro | ound & 8 Floors | | Ground- 3 rd : Comr | nercial Units |
| Other 5 Floor | s: Administrative Spaces | | Unit Spaces: St | art 20 m² |

OWAGIK TOWERS

Developer: Owagik Development



| Mixed-Use Project | | No. of Units: 596 |
|--|-------------|---|
| 4 Basements, Ground & 14 Floors | | Ground & 1 st Floors: Commercial Units, Cafes, Restaurants & Shops (82 Units) |
| | | |
| From 2 nd Floor, Pro | oject Divid | |
| From 2 nd Floor, Pro Tower 1: 270 Administrative Units Tower 2: 104 Medical Units | oject Divid | ed into 3 Towers: Units Area: 32- 125 m |

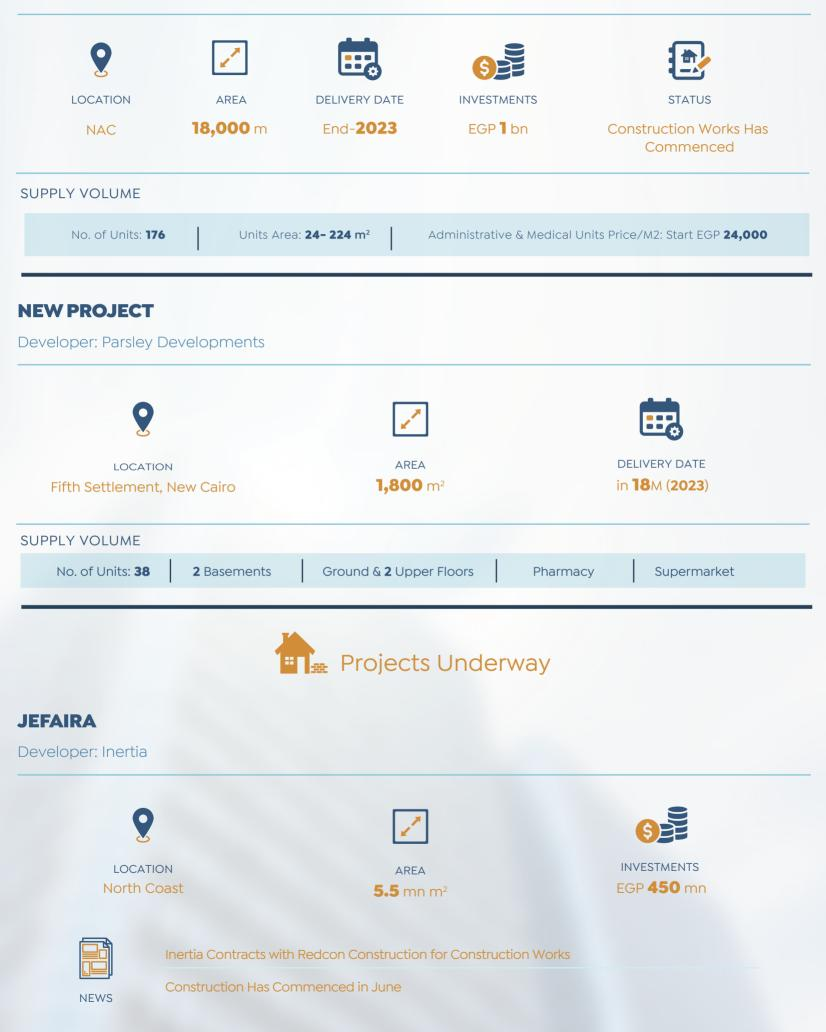
SENET 2

Developer: Concept Development



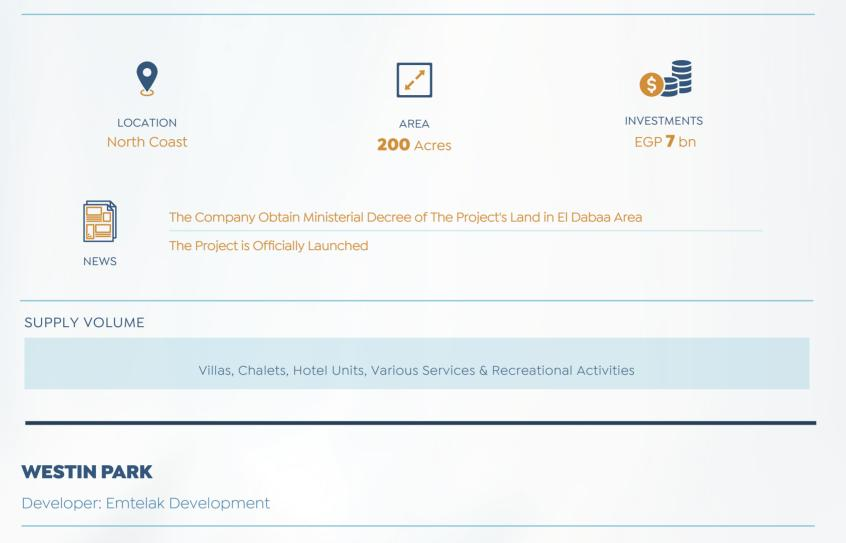
ZIA

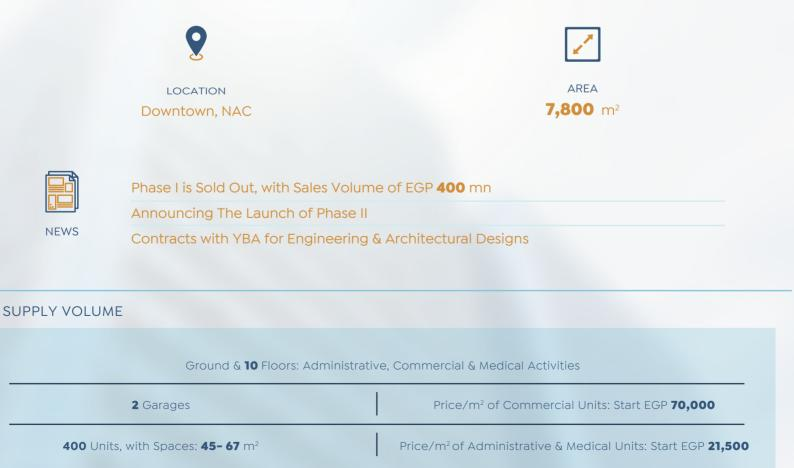
Developer: MARGINS Developments



D-BAY

Developer: Tatweer Misr





31 NORTH

Developer: Nile Developments



MIZAR

Developer: Zodiac Development



CAPITAL PRIME BUSINESS PARK

Developer: Royal One Developments



ICITY

Developer: Mountain View & NUCA

| | 2 | | | iii. |
|------|---------------------------|--|---------------------------|------------------------------|
| LOCA | ATION | AREA | INVESTMENTS | LAUNCH DATE (PHASE I) |
| New | Cairo | 500 Acres | EGP 65 bn | Mid- 2016 |
| | | ter, Moustafa Madbouly, Witne o Be Delivered in Next 2 M | esses Completing Phase I | |
| EWS | 1,800 Units | To Be Delivered by Yr-End | | |
| | The Compa Hotel Apart | ny Partners with Intercontiner ments | ntal Hotels Group To Mana | age & Operate The Project's |
| | The Compa Infrastructu | ny Signs Agreement with Hua re | wei Technologies To deve | elop The Project's Technolog |

CASTLE LANDMARK

Developer: Castle Development



BOTANICA

Developer: New Generation Development



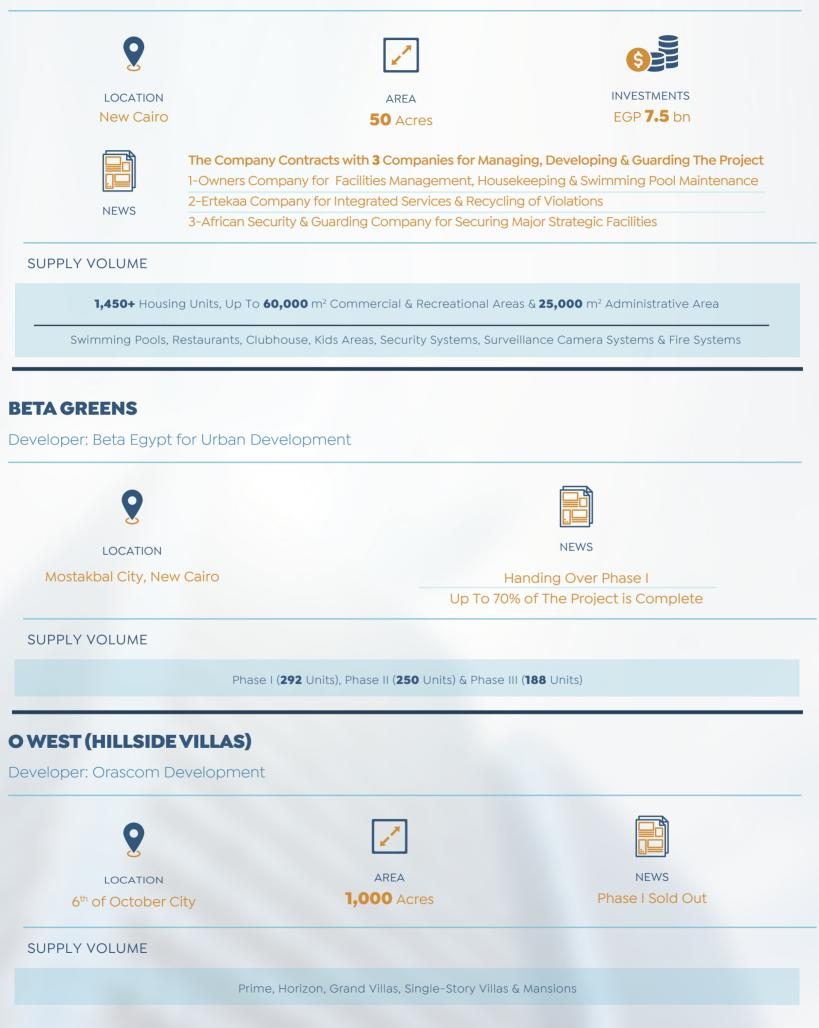
MASTRO

Developer: Marota Developments



90 AVENUE

Developer: Tabarak Developments

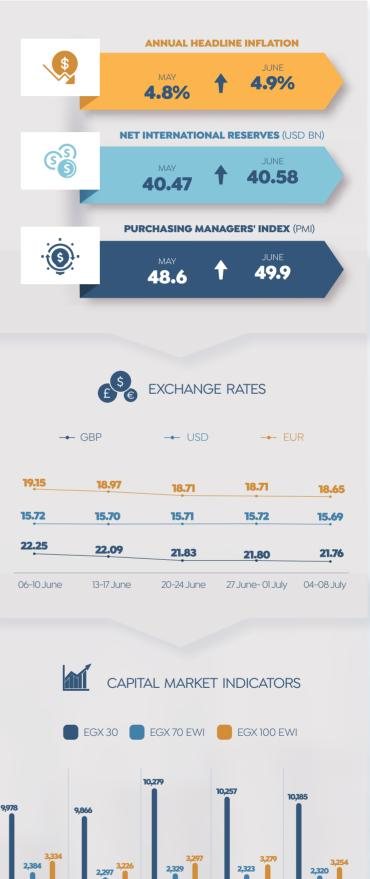


ECONOMIC SNAPSHOT

ECONOMIC SNAPSHOT

BALANCE OF PAYMENT (BOP) IN JULY-MARCH FY 2020/21





Source: Central Bank of Egypt (CBE), Central Agency for Public Mobilization & Statistics (CAPMAS), IHS Markit & EGX.

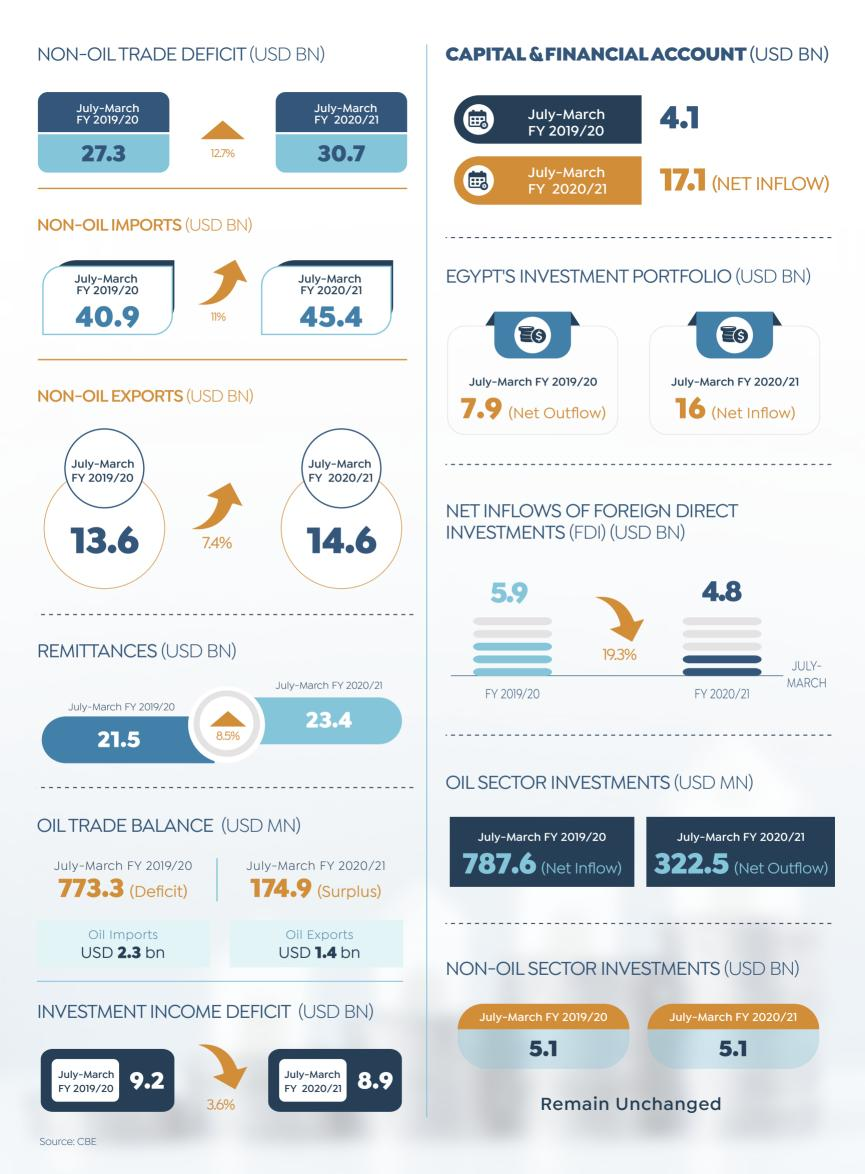
JUNE 10

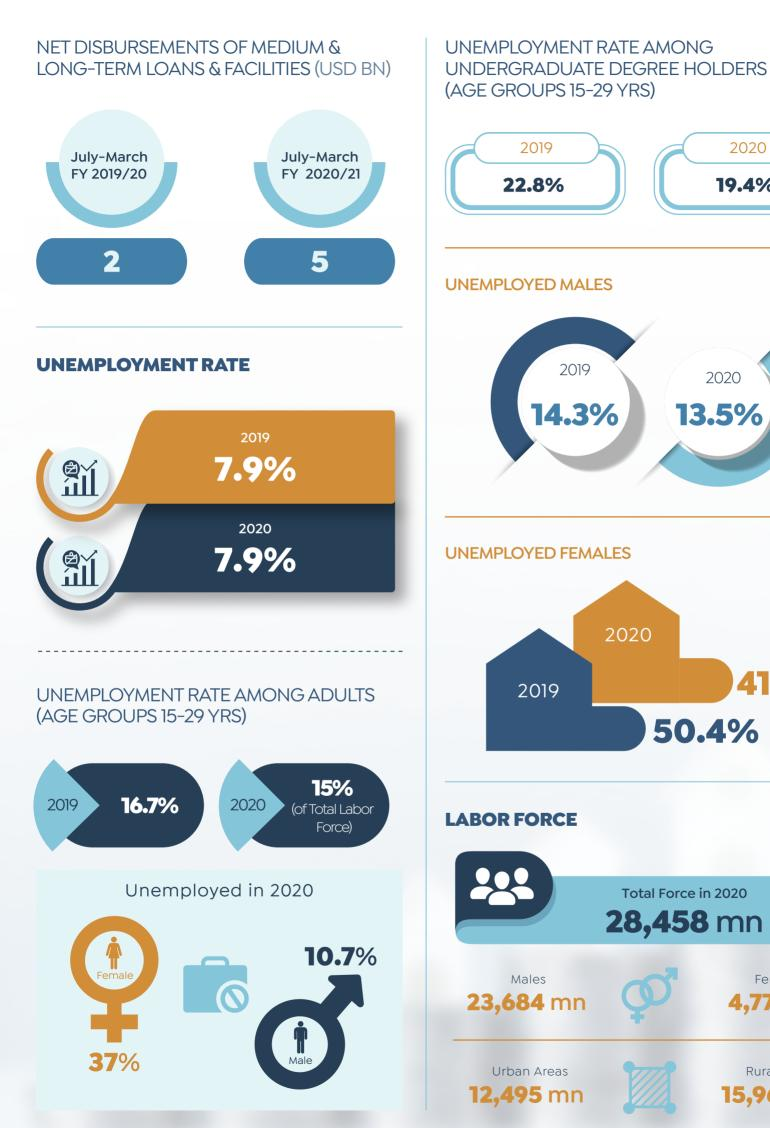
JUNE 17

JUNE 24

JULY 01

JULY 08





Source: CBE & CAPMAS

27

Females

4,774 mn

Rural Areas

15,963 mn

41.9%

2020

19.4%

2020

13.5%

50.4%

Total Force in 2020

28,458 mn

2020